

HRL-3000-1 HEATLESS DESICCANT AIR DRYER **GENERAL ARRANGEMENT**

AT20-596

REV.

FRACTIONS =± 1/4 "

TOLERANCES UNLESS

OTHERWISE SPECIFIED:

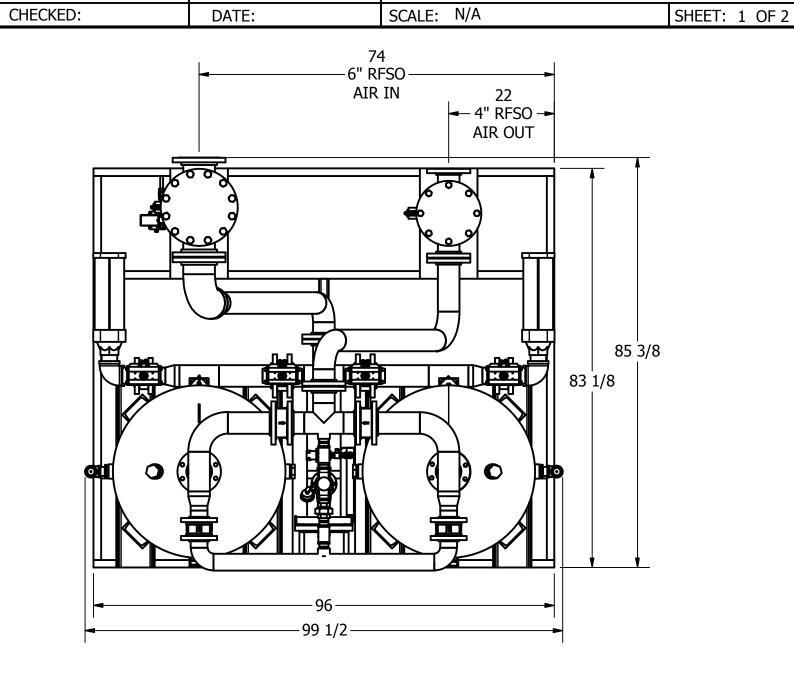
ANGLES $=\pm$ 3° INCHES = \pm 1/2 "

FINISH = 250

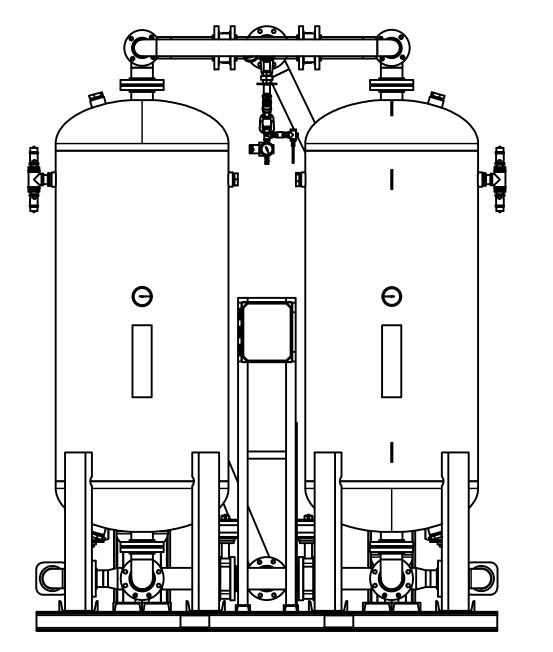
THE SPECIFICATIONS AND DRAWINGS DISCLOSED HEREIN ARE THE SOLE PROPERTY OF ALTEC AIR, AND SHALL NOT BE COPIED OR USED AS THE BASIS FOR SALE OR MANUFACTURE WITHOUT EXPRESS WRITTEN PERMISSION.

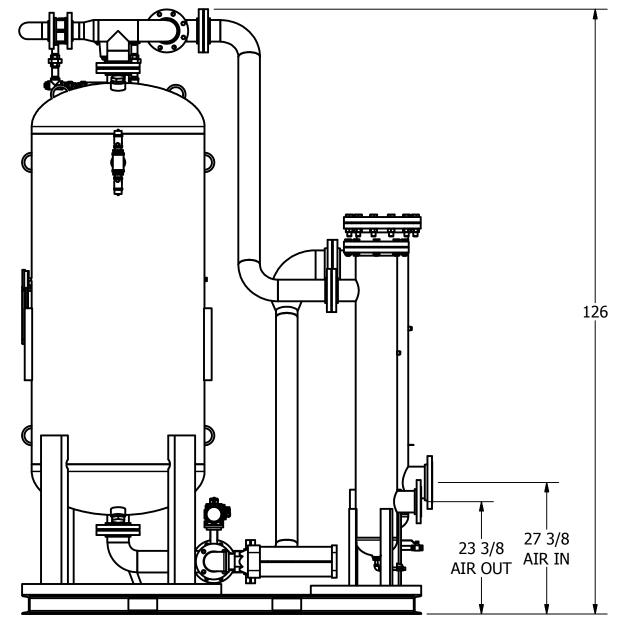
REVISION LOG

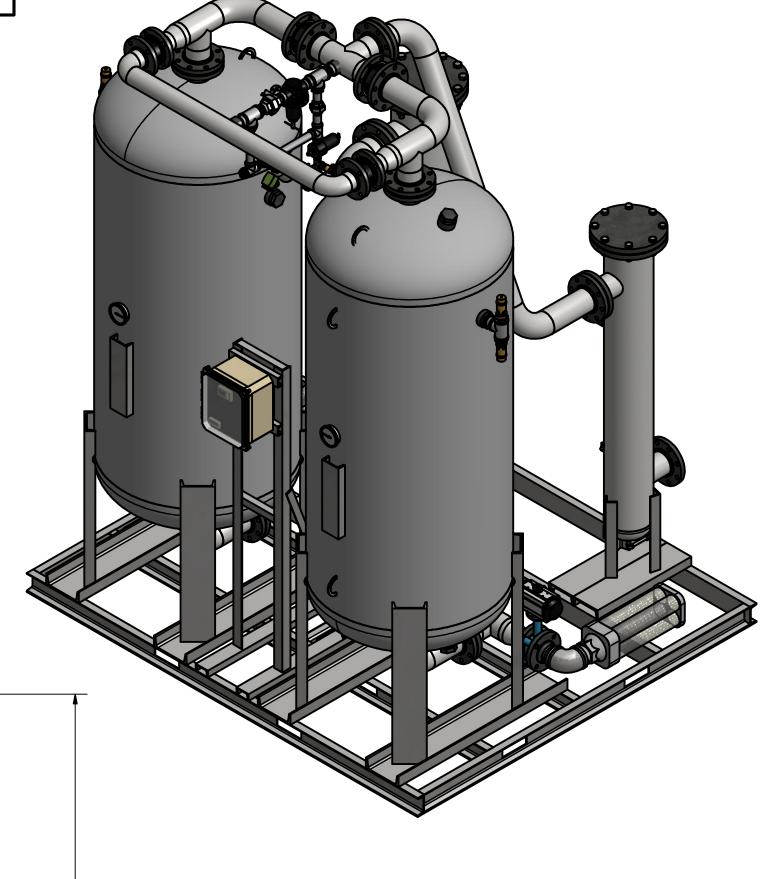
DESCRIPTION REV. ECO. APPROVED DATE Α



DRAWING NO.







PRELIMINARY



DATE:

CHECKED:

SCALE: N/A

HRL-3000-1 HEATLESS DESICCANT AIR DRYER **GENERAL ARRANGEMENT**

DRAWING NO. AT20-596

SHEET: 2 OF 2

TOLERANCES UNLESS OTHERWISE SPECIFIED:

FRACTIONS = \pm 1/4 " ANGLES $=\pm$ 3°

> INCHES = \pm 1/2 " FINISH = 250

REV.

THE SPECIFICATIONS AND DRAWINGS DISCLOSED HEREIN ARE THE SOLE PROPERTY OF ALTEC AIR, AND SHALL NOT BE COPIED OR USED AS THE BASIS FOR SALE OR MANUFACTURE WITHOUT EXPRESS WRITTEN PERMISSION.

REVISION LOG

ITEM

1

2

3

DESCRIPTION REV. ECO. DATE APPROVED Α

QTY

2

1

PARTS LIST

CHECK VALVE, PURGE

RELIEF VALVE, TANK

ZERO LOSS DRAIN

MUFFLER, EXHAUST

ANGLE BODY VALVE, REPRESS

PRESSURE GAUGE, PURGE CHECK VALVE, OUTLET

PRESSURE REGULATOR, PURGE

PARTICULATE FILTER, CONTROL DEW POINT MONITOR (OPTIONAL)

PRESSURE REGULATOR, CONTROL

PRESSURE GAUGE, CONTROL PRESSURE GAUGE, TANK BUTTERFLY VALVE, INLET COALESCER PRE-FILTER

BUTTERFLY VALVE, EXHAUST

PARTICULATE AFTER-FLTER

PRELIMINARY

PRESSURE DIFFERENTIAL GAUGE, FILTER

DESCRIPTION

				FRESSURE REC
		4	1	PRESSURE GAI
		5	2	CHECK VALVE,
		6	1	PARTICULATE
(1)		7	1	DEW POINT M
(2)		8	4	RELIEF VALVE
(3)(4)		9	1	PRESSURE REC
		10	1	PRESSURE GA
5		11	2	PRESSURE GA
	(6)	12	2	BUTTERFLY VA
		13	1	COALESCER PR
		14	1	ZERO LOSS DE
		15	2	BUTTERFLY VA
		16	2	MUFFLER, EXH
	(7)	17	1	PARTICULATE
		18	2	PRESSURE DIF
		19	3300 I BC	DESICCANT
			·	
	18 10 9 13 11 14			